
MBR1635, MBR1645, MBR1660

Vishay General Semiconductor

Schottky Barrier Rectifier



www.vishay.com

PRIMARY CHARACTERISTICS					
I _{F(AV)}	16 A				
V _{RRM}	35 V to 60 V				
I _{FSM}	150 A				
V _F	0.57 V, 0.65 V				
T _J max.	150 °C				
Package	TO-220AC				
Diode variations	Single				

FEATURES

- Power pack
- · Guardring for overvoltage protection
- Low power loss, high efficiency
- Low forward voltage drop
- High forward surge capability
- · High frequency operation
- Solder bath temperature 275 °C maximum, 10 s, per JESD 22-B106
- Material categorization: for definitions of compliance please see www.vishay.com/doc?99912

TYPICAL APPLICATIONS

For use in low voltage, high frequency rectifier of switching mode power supplies, freewheeling diodes, DC/DC converters, and polarity protection application.

MECHANICAL DATA

Case: TO-220AC

Molding compound meets UL 94 V-0 flammability rating Base P/N-E3 - RoHS-compliant, commercial grade

Terminals: matte tin plated leads, solderable per J-STD-002 and JESD 22-B102

E3 suffix meets JESD 201 class 1A whisker test

Polarity: as marked

Mounting Torque: 10 in-lbs maximum

MAXIMUM RATINGS ($T_c = 25 \text{ °C}$ unless otherwise noted)						
PARAMETER	SYMBOL	MBR1635	MBR1645	MBR1660	UNIT	
Maximum repetitive peak reverse voltage	V _{RRM}	35	45	60	v	
Working peak reverse voltage	V _{RWM}	35	45	60		
Maximum DC blocking voltage	V _{DC}	35	45	60		
Maximum average forward rectified current at T_C = 125 $^\circ\text{C}$	I _{F(AV)}	16			A	
Peak forward surge current 8.3 ms single half sine-wave superimposed on rated load	I _{FSM}	150				
Peak repetitive reverse current at $t_p = 2.0 \ \mu s$, 1 kHz	I _{RRM}	1.0 0.5		0.5		
Voltage rate of change (rated V _R)	dV/dt	10 000			V/µs	
Operating junction temperature range	TJ	-65 to +150			- °C	
Storage temperature range	T _{STG}	-65 to +175				





Vishay General Semiconductor

ELECTRICAL CHARACTERISTICS ($T_C = 25$ °C unless otherwise noted)								
PARAMETER	SYMBOL	TEST CONDITIONS		MBR1635	MBR1645	MBR1660	UNIT	
Maximum instantaneous forward voltage	V _F ⁽¹⁾	I _F = 16 A	T _C = 25 °C	0.63		0.75	V	
		I _F = 16 A	T _C = 125 °C	0.5	57	0.65	v	
Maximum instantaneous reverse current at DC blocking voltage	I _R ⁽¹⁾	I _R ⁽¹⁾ Rated V _R	T _C = 25 °C	0.2		1.0	mA	
			T _C = 125 °C	4	0	50	ША	

Notes

 $^{(1)}\,$ Pulse test: 300 μs pulse width, 1 % duty cycle

⁽²⁾ Pulse test: pulse width \leq 40 ms

THERMAL CHARACTERISTICS ($T_C = 25$ °C unless otherwise noted)						
PARAMETER	SYMBOL	MBR	UNIT			
Typical thermal resistance from junction to case	$R_{ extsf{ heta}JC}$	1.5	°C/W			

ORDERING INFORMATION (Example)							
PACKAGE	PREFERRED P/N	UNIT WEIGHT (g)	PACKAGE CODE	BASE QUANTITY	DELIVERY MODE		
TO-220AC	MBR1645-E3/45	1.80	45	50/tube	Tube		



MBR1635, MBR1645, MBR1660

Vishay General Semiconductor

RATINGS AND CHARACTERISTICS CURVES ($T_C = 25$ °C unless otherwise noted)

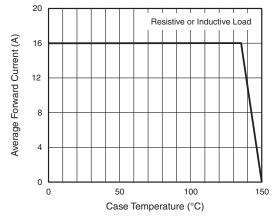


Fig. 1 - Forward Current Derating Curve

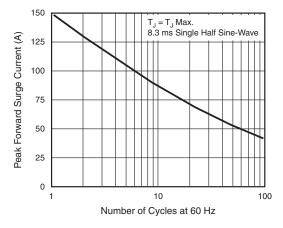


Fig. 2 - Maximum Non-Repetitive Peak Forward Surge Current

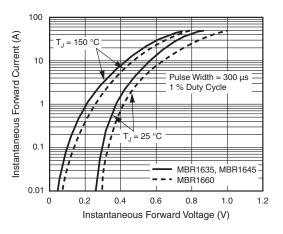


Fig. 3 - Typical Instantaneous Forward Characteristics

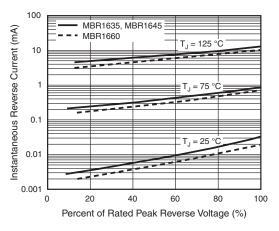


Fig. 4 - Typical Reverse Characteristics

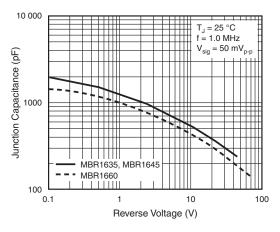


Fig. 5 - Typical Junction Capacitance

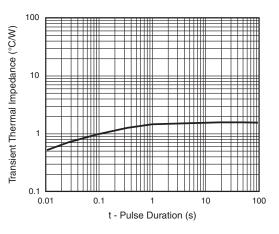


Fig. 6 - Typical Transient Thermal Impedance

Revision: 16-Nov-17

3

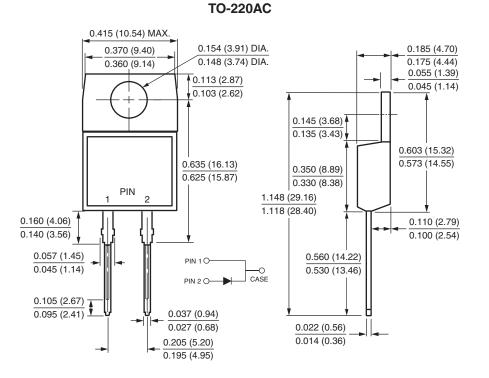
Document Number: 87590

For technical questions within your region: <u>DiodesAmericas@vishay.com</u>, <u>DiodesAsia@vishay.com</u>, <u>DiodesEurope@vishay.com</u> THIS DOCUMENT IS SUBJECT TO CHANGE WITHOUT NOTICE. THE PRODUCTS DESCRIBED HEREIN AND THIS DOCUMENT ARE SUBJECT TO SPECIFIC DISCLAIMERS, SET FORTH AT <u>www.vishay.com/doc?91000</u>



Vishay General Semiconductor

PACKAGE OUTLINE DIMENSIONS in inches (millimeters)





Vishay

Disclaimer

ALL PRODUCT, PRODUCT SPECIFICATIONS AND DATA ARE SUBJECT TO CHANGE WITHOUT NOTICE TO IMPROVE RELIABILITY, FUNCTION OR DESIGN OR OTHERWISE.

Vishay Intertechnology, Inc., its affiliates, agents, and employees, and all persons acting on its or their behalf (collectively, "Vishay"), disclaim any and all liability for any errors, inaccuracies or incompleteness contained in any datasheet or in any other disclosure relating to any product.

Vishay makes no warranty, representation or guarantee regarding the suitability of the products for any particular purpose or the continuing production of any product. To the maximum extent permitted by applicable law, Vishay disclaims (i) any and all liability arising out of the application or use of any product, (ii) any and all liability, including without limitation special, consequential or incidental damages, and (iii) any and all implied warranties, including warranties of fitness for particular purpose, non-infringement and merchantability.

Statements regarding the suitability of products for certain types of applications are based on Vishay's knowledge of typical requirements that are often placed on Vishay products in generic applications. Such statements are not binding statements about the suitability of products for a particular application. It is the customer's responsibility to validate that a particular product with the properties described in the product specification is suitable for use in a particular application. Parameters provided in datasheets and / or specifications may vary in different applications and performance may vary over time. All operating parameters, including typical parameters, must be validated for each customer application by the customer's technical experts. Product specifications do not expand or otherwise modify Vishay's terms and conditions of purchase, including but not limited to the warranty expressed therein.

Hyperlinks included in this datasheet may direct users to third-party websites. These links are provided as a convenience and for informational purposes only. Inclusion of these hyperlinks does not constitute an endorsement or an approval by Vishay of any of the products, services or opinions of the corporation, organization or individual associated with the third-party website. Vishay disclaims any and all liability and bears no responsibility for the accuracy, legality or content of the third-party website or for that of subsequent links.

Except as expressly indicated in writing, Vishay products are not designed for use in medical, life-saving, or life-sustaining applications or for any other application in which the failure of the Vishay product could result in personal injury or death. Customers using or selling Vishay products not expressly indicated for use in such applications do so at their own risk. Please contact authorized Vishay personnel to obtain written terms and conditions regarding products designed for such applications.

No license, express or implied, by estoppel or otherwise, to any intellectual property rights is granted by this document or by any conduct of Vishay. Product names and markings noted herein may be trademarks of their respective owners.