



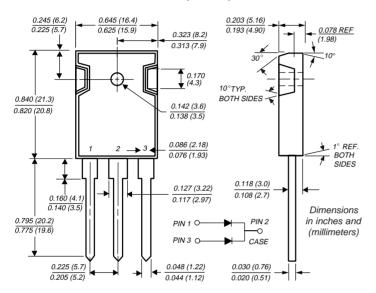
Vishay Semiconductors formerly General Semiconductor



# **Dual Schottky Rectifier**

Reverse Voltage 30 and 40V Forward Current 30A

#### TO-247AD (TO-3P)



#### **Features**

- Plastic package has Underwriters Laboratory Flammability Classifications 94V-0
- Dual rectifier construction, positive center-tap
- Metal silicon junction, majority carrier conduction
- Low power loss, high efficiency
- High current capability, low forward voltage drop
- High surge capability
- For use in low voltage, high frequency inverters, free-wheeling, and polarity protection applications
- Guardring for overvoltage protection
- High temperature soldering guaranteed: 250°C/10 seconds, 0.17" (4.3mm) from case

#### **Mechanical Data**

Case: JEDEC TO-247AD molded plastic body

Terminals: Lead solderable per MIL-STD-750, Method 2026

Polarity: As marked Mounting Position: Any

Mounting Torque: 10 in-lbs max.

Weight: 0.2 oz., 5.6 g

## Maximum Ratings & Thermal Characteristics Ratings at 25°C ambient temperature unless otherwise specified.

| Parameter   | Symbol          | SBL3030PT   | SBL3040PT | Unit |
|---|-----------------|-------------|-----------|------|
| Maximum repetitive peak reverse voltage   | VRRM            | 30          | 40        | V    |
| Maximum RMS voltage   | VRWM            | 21          | 28        | V    |
| Maximum DC blocking voltage   | V <sub>DC</sub> | 30          | 40        | V    |
| Maximum average forward rectified current (SEE FIG. 1)  | IF(AV)          | 30          |           | А    |
| Peak forward surge current, 8.3ms single half sine-wave superimposed on rated load (JEDEC Method) | IFSM            | 275         |           | А    |
| Thermal resistance from junction to case per leg  | Rejc            | 1.5         |           | °C/W |
| Operating junction and storage temperature range  | TJ. TSTG        | -40 to +125 |           | °C   |

## Electrical Characteristics Ratings at 25°C ambient temperature unless otherwise specified.

| Parameter  |                   | Symbol | SBL3030PT | SBL3040PT | Unit |
|--|-------------------|--------|-----------|-----------|------|
| Maximum instantaneous forward voltage per leg a (NOTE 1) | at: 15A           | VF     | 0.55      |           | V    |
| •  | = 25°C<br>= 100°C | IR     | 1.0<br>75 |           | mA   |

Notes: (1) Pulse test: 300µs pulse width, 1% duty cycle

www.vishay.com

## SBL3030PT and SBL3040PT

#### Vishay Semiconductors formerly General Semiconductor

## Ratings and Characteristic Curves (TA = 25°C unless otherwise noted)

Fig. 1 - Forward Current **Derating Curve** Resistive or Inductive Load Average Forward Current (A) 24 18 12 6 0 50 100 150 0 Case Temperature (°C)

Fig. 3 - Typical Instantaneous Forward Characteristics Per Leg

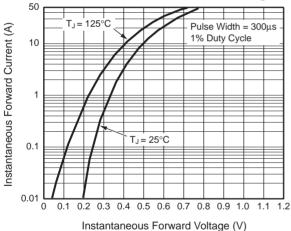


Fig. 5 – Typical Junction

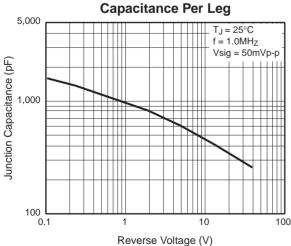


Fig. 2 - Maximum Non-Repetitive Peak **Forward Surge Current Per Leg** 

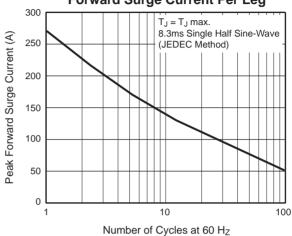
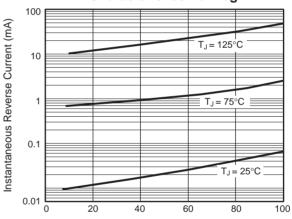
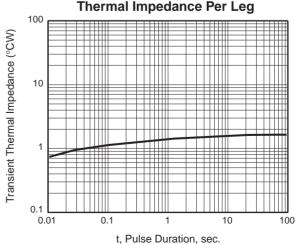


Fig. 4 - Typical Reverse **Characteristics Per Leg** 



Percent of Rated Peak Reverse Voltage (V)

Fig. 6 - Typical Transient Thermal Impedance Per Leg



Document Number 88732 www.vishay.com 11-Feb-02

# **Legal Disclaimer Notice**



Vishay

## **Notice**

Specifications of the products displayed herein are subject to change without notice. Vishay Intertechnology, Inc., or anyone on its behalf, assumes no responsibility or liability for any errors or inaccuracies.

Information contained herein is intended to provide a product description only. No license, express or implied, by estoppel or otherwise, to any intellectual property rights is granted by this document. Except as provided in Vishay's terms and conditions of sale for such products. Vishay assumes no liability whatsoever, and disclaims any express or implied warranty, relating to sale and/or use of Vishay products including liability or warranties relating to fitness for a particular purpose, merchantability, or infringement of any patent, copyright, or other intellectual property right.

The products shown herein are not designed for use in medical, life-saving, or life-sustaining applications. Customers using or selling these products for use in such applications do so at their own risk and agree to fully indemnify Vishay for any damages resulting from such improper use or sale.

Document Number: 91000 Revision: 08-Apr-05

www.vishay.com