KA278R33 Low Dropout Voltage Regulator

Features

- 2A / 3.3V Output low dropout voltage regulator
- TO220 Full-Mold package (4PIN)


=AIRCHILD

SEMICONDUCTOR®

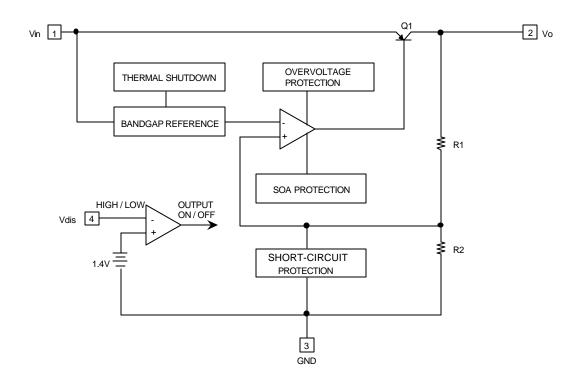
- Overcurrent protection, Thermal shutdown
- Overvoltage protection, Short-Circuit protection
- With output disable function

Description

The KA278R33 is a low-dropout voltage regulator suitable for various electronic equipments. It provides constant voltage power source with TO-220 4 lead full mold package. Dropout voltage of KA278R33 is below 0.5V in full rated current(2A). This regulator has various function such as peak current protection, thermal shut down, overvoltage protection and output disable function.



Internal Block Diagram



Absolute Maximum Ratings

Parameter	Symbol	Value	Unit	Remark	
Input Voltage	Vin	35	V	-	
Disable Voltage	Vdis	35	V	-	
Output Current	lo	2.0	А	-	
Power Dissipation 1	Pd1	1.5	W	No Heatsink	
Power Dissipation 2	Pd2	15	W	With Heatsink	
Junction Temperature	Tj	150	°C	-	
Operating Temperature	Topr	-20 ~ +80	°C	-	

Electrical Characteristics

(Vin=5V, Io=1.0A, Ta=25 °C, unless otherwise specified)

Parameter	Symbol	Conditions	Min.	Тур.	Max.	Unit
Output Voltage	Vo	-	3.22	3.3	3.38	V
Load Regulation	Rload	5mA < Io < 2A	-	0.1	2.0	%
Line Regulation	Rline	4V < Vin < 10V	-	0.5	2.5	%
Ripple Rejection Ratio	RR	note1	45	55	-	dB
Dropout Voltage	Vdrop	lo = 2A	-	-	0.5	V
Disable Voltage High	VdisH	Output Active	2.0	-	-	V
Disable Voltage Low	VdisL	Output Disabled	-	-	0.8	V
Disable Bias Current High	IdisH	Vdis = 2.7V	-	-	20	μΑ
Disable Bias Current Low	IdisL	Vdis = 0.4V	-	-	-0.4	mA
Quiescent Current	lq	lo = 0A	-	-	10	mA

Note:

1. These parameters, although guaranteed, are not 100% tested in production.

Typical Perfomance Characteristics

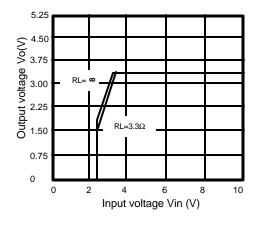


Figure 1.Output Voltage vs. Input Voltage

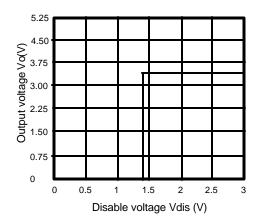


Figure 3.Output Voltage vs. Disable Voltage

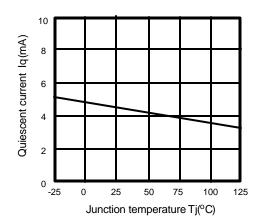


Figure 5.Quiescent Current vs. Temperature(Tj)

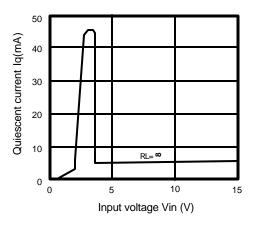


Figure 2.Quiescent Current vs. Input Voltage

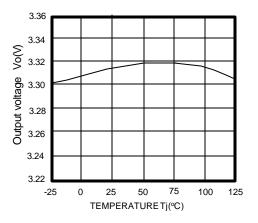


Figure 4.Output Voltage vs. Temperature(Tj)

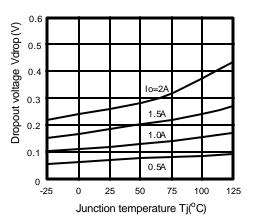


Figure 6.Dropout Voltage vs. Junction Temperature



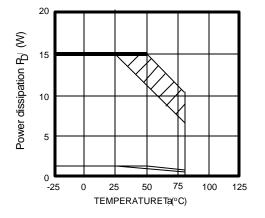


Figure 7.Power Dissipation vs. Temperature(Ta)

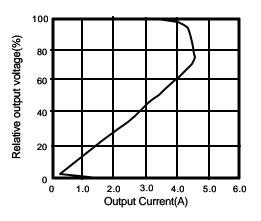


Figure 8. Overcurrent Protection Characteristics (Typical Value)

Typical Application

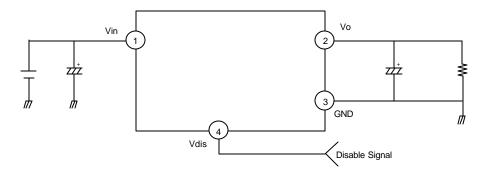


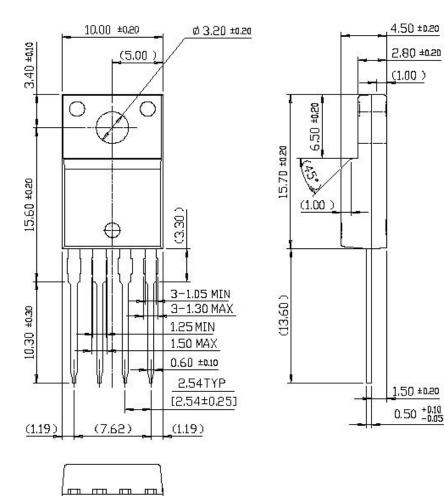
Figure 1. Application Circuit

- Ci is required if regulator is located an appreciable distance from power supply filter.
- + Co improves stability and transient response.(Co $>47 \mu F)$

Mechanical Dimensions

Package

Dimensions in millimeters



TO-220F-4L

Ordering Information

Product Number	Package	Operating Temperature
KA278R33	TO-220F-4L	-20°C to + 80°C

DISCLAIMER

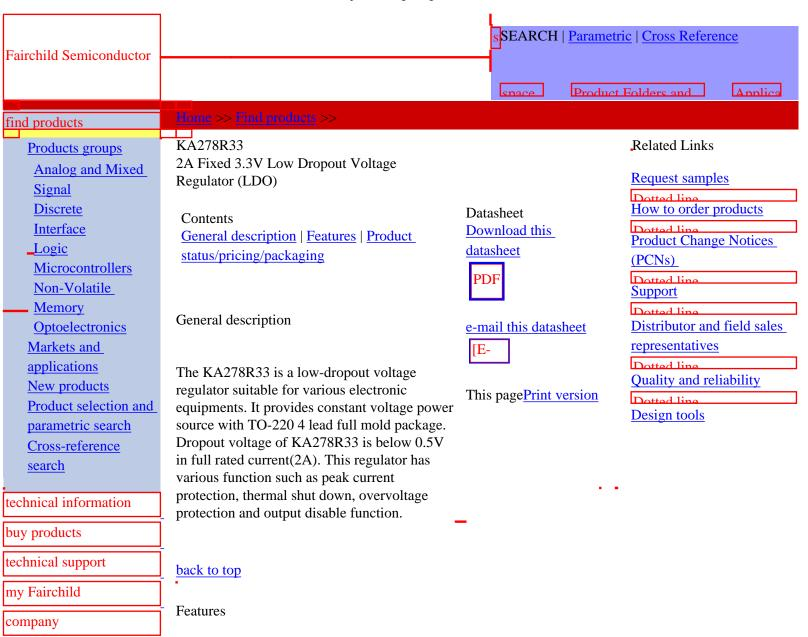
FAIRCHILD SEMICONDUCTOR RESERVES THE RIGHT TO MAKE CHANGES WITHOUT FURTHER NOTICE TO ANY PRODUCTS HEREIN TO IMPROVE RELIABILITY, FUNCTION OR DESIGN. FAIRCHILD DOES NOT ASSUME ANY LIABILITY ARISING OUT OF THE APPLICATION OR USE OF ANY PRODUCT OR CIRCUIT DESCRIBED HEREIN; NEITHER DOES IT CONVEY ANY LICENSE UNDER ITS PATENT RIGHTS, NOR THE RIGHTS OF OTHERS.

LIFE SUPPORT POLICY

FAIRCHILD' S PRODUCTS ARE NOT AUTHORIZED FOR USE AS CRITICAL COMPONENTS IN LIFE SUPPORT DEVICES OR SYSTEMS WITHOUT THE EXPRESS WRITTEN APPROVAL OF THE PRESIDENT OF FAIRCHILD SEMICONDUCTOR CORPORATION. As used herein:

- Life support devices or systems are devices or systems which, (a) are intended for surgical implant into the body, or (b) support or sustain life, and (c) whose failure to perform when properly used in accordance with instructions for use provided in the labeling, can be reasonably expected to result in a significant injury of the user.
- A critical component in any component of a life support device or system whose failure to perform can be reasonably expected to cause the failure of the life support device or system, or to affect its safety or effectiveness.

www.fairchildsemi.com



- 2A / 3.3V Output low dropout voltage regulator
- TO220 Full-Mold package (4PIN)
- Overcurrent protection, Thermal shutdown
- Overvoltage protection, Short-Circuit
- protection
- With output disable function

back to top

Product status/pricing/packaging

Product	Product status	Package type	Leads	Packing method
KA278R33TU	Full Production	<u>TO-220F</u>	4	RAIL

-

Home Find products Technical information Buy products
Support Company Contact us Site index Privacy policy

© Copyright 2002 Fairchild Semiconductor