Old Company Name in Catalogs and Other Documents

On April 1st, 2010, NEC Electronics Corporation merged with Renesas Technology Corporation, and Renesas Electronics Corporation took over all the business of both companies. Therefore, although the old company name remains in this document, it is a valid Renesas Electronics document. We appreciate your understanding.

Renesas Electronics website: http://www.renesas.com

April 1st, 2010 Renesas Electronics Corporation

Issued by: Renesas Electronics Corporation (http://www.renesas.com)

EOL announ

Send any inquiries to http://www.renesas.com/inquiry.



Notice

- 1. All information included in this document is current as of the date this document is issued. Such information, however, is subject to change without any prior notice. Before purchasing or using any Renesas Electronics products listed herein, please confirm the latest product information with a Renesas Electronics sales office. Also, please pay regular and careful attention to additional and different information to be disclosed by Renesas Electronics such as that disclosed through our website.
- Renesas Electronics does not assume any liability for infringement of patents, copyrights, or other intellectual property rights
 of third parties by or arising from the use of Renesas Electronics products or technical information described in this document.
 No license, express, implied or otherwise, is granted hereby under any patents, copyrights or other intellectual property rights
 of Renesas Electronics or others.
- 3. You should not alter, modify, copy, or otherwise misappropriate any Renesas Electronics product, whether in whole or in part.
- 4. Descriptions of circuits, software and other related information in this document are provided only to illustrate the operation of semiconductor products and application examples. You are fully responsible for the incorporation of these circuits, software, and information in the design of your equipment. Renesas Electronics assumes no responsibility for any losses incurred by you or third parties arising from the use of these circuits, software, or information.
- 5. When exporting the products or technology described in this document, you should comply with the applicable export control laws and regulations and follow the procedures required by such laws and regulations. You should not use Renesas Electronics products or the technology described in this document for any purpose relating to military applications or use by the military, including but not limited to the development of weapons of mass destruction. Renesas Electronics products and technology may not be used for or incorporated into any products or systems whose manufacture, use, or sale is prohibited under any applicable domestic or foreign laws or regulations.
- 6. Renesas Electronics has used reasonable care in preparing the information included in this document, but Renesas Electronics does not warrant that such information is error free. Renesas Electronics assumes no liability whatsoever for any damages incurred by you resulting from errors in or omissions from the information included herein.
- 7. Renesas Electronics products are classified according to the following three quality grades: "Standard", "High Quality", and "Specific". The recommended applications for each Renesas Electronics product depends on the product's quality grade, as indicated below. You must check the quality grade of each Renesas Electronics product before using it in a particular application. You may not use any Renesas Electronics product for any application categorized as "Specific" without the prior written consent of Renesas Electronics. Further, you may not use any Renesas Electronics product for any application for which it is not intended without the prior written consent of Renesas Electronics. Renesas Electronics shall not be in any way liable for any damages or losses incurred by you or third parties arising from the use of any Renesas Electronics product for an application categorized as "Specific" or for which the product is not intended where you have failed to obtain the prior written consent of Renesas Electronics. The quality grade of each Renesas Electronics product is "Standard" unless otherwise expressly specified in a Renesas Electronics data sheets or data books, etc.
 - "Standard": Computers; office equipment; communications equipment; test and measurement equipment; audio and visual equipment; home electronic appliances; machine tools; personal electronic equipment; and industrial robots.
 - "High Quality": Transportation equipment (automobiles, trains, ships, etc.); traffic control systems; anti-disaster systems; anti-crime systems; safety equipment; and medical equipment not specifically designed for life support.
 - "Specific": Aircraft; aerospace equipment; submersible repeaters; nuclear reactor control systems; medical equipment or systems for life support (e.g. artificial life support devices or systems), surgical implantations, or healthcare intervention (e.g. excision, etc.), and any other applications or purposes that pose a direct threat to human life.
- 8. You should use the Renesas Electronics products described in this document within the range specified by Renesas Electronics, especially with respect to the maximum rating, operating supply voltage range, movement power voltage range, heat radiation characteristics, installation and other product characteristics. Renesas Electronics shall have no liability for malfunctions or damages arising out of the use of Renesas Electronics products beyond such specified ranges.
- 9. Although Renesas Electronics endeavors to improve the quality and reliability of its products, semiconductor products have specific characteristics such as the occurrence of failure at a certain rate and malfunctions under certain use conditions. Further, Renesas Electronics products are not subject to radiation resistance design. Please be sure to implement safety measures to guard them against the possibility of physical injury, and injury or damage caused by fire in the event of the failure of a Renesas Electronics product, such as safety design for hardware and software including but not limited to redundancy, fire control and malfunction prevention, appropriate treatment for aging degradation or any other appropriate measures. Because the evaluation of microcomputer software alone is very difficult, please evaluate the safety of the final products or system manufactured by you.
- 10. Please contact a Renesas Electronics sales office for details as to environmental matters such as the environmental compatibility of each Renesas Electronics product. Please use Renesas Electronics products in compliance with all applicable laws and regulations that regulate the inclusion or use of controlled substances, including without limitation, the EU RoHS Directive. Renesas Electronics assumes no liability for damages or losses occurring as a result of your noncompliance with applicable laws and regulations.
- 11. This document may not be reproduced or duplicated, in any form, in whole or in part, without prior written consent of Renesas Electronics
- 12. Please contact a Renesas Electronics sales office if you have any questions regarding the information contained in this document or Renesas Electronics products, or if you have any other inquiries.
- (Note 1) "Renesas Electronics" as used in this document means Renesas Electronics Corporation and also includes its majority-owned subsidiaries.
- (Note 2) "Renesas Electronics product(s)" means any product developed or manufactured by or for Renesas Electronics.



HA13166H

Multiple Voltage Regulator for Car Audio

REJ03F0224-0100 Rev.1.00 Jan 16, 2007

Description

The HA13166H is a compact multiple voltage regulator for car audio system. The outputs of this IC output consist of regulated 5.7 V output for a microcontroller, regulated 3.3 V output for a digital signal processor, regulated 8 V output for CD driver, regulated 9.0 V output for audio control, regulated 10 V output for illuminations and regulated 5 V output, VCC-dependent output for external output and VCC-dependent output for remote-ANT.

Functions

General

- ACC power monitor circuit is built-in.
- Low saturation output (PNP output) used for audio output.
- Adjustable voltage for illumination output by changing an external resistor.

Protections

- Output current limit circuit to avoid device destruction caused by shorted output, etc.
- High surge input protector against VCC and ACC.
- Built in a thermal shutdown circuit to prevent against the thermal destruction.





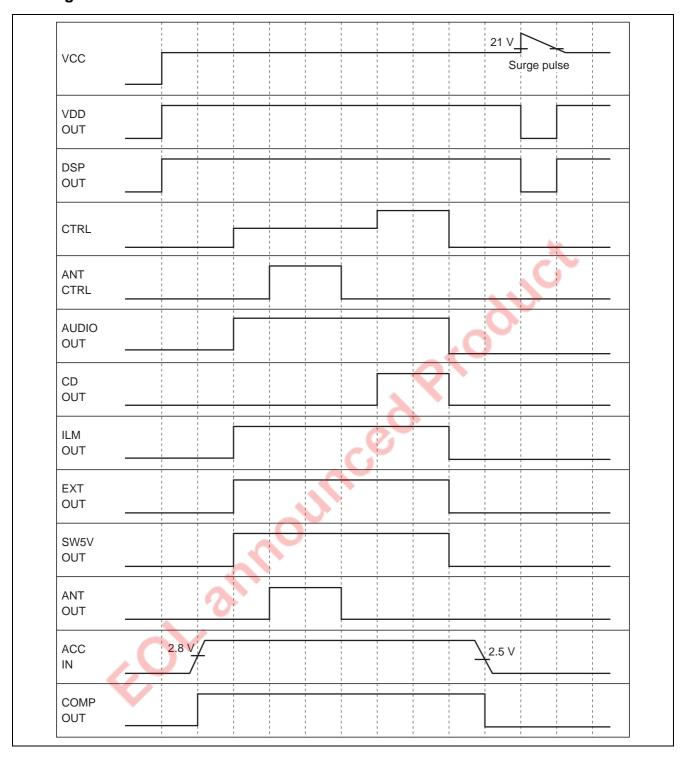
Pin Description and Equivalent Circuit

				Function		
Pin						Surge
No.	Pin Name	Specification	Equivalent Circuit	Normal Operation	TSD	Input
1	EXT OUT	VCC-1 V/300 mA min	Vcc Vcc	Output voltage is VCC-1 V when M or H level applied to CTRL pin.	0 V	0 V
2	ANT OUT	VCC-1 V/300 mA min	\$90 kΩ \$10 kΩ	Output voltage is VCC-1 V when M or H level to CTRL pin and H level to ANT-CTRL.	0 V	0 V
3	ACC IN	_	45 kΩ 	Connected to VCC.	<u> </u>	_
4	VDD OUT	5.7 V/100 mA min	Vcc Vcc \$215 kΩ \$63 kΩ	Regular 5.7 V.	5.7 V	0 V
5	SW5V OUT	5.0 V/100 mA min	VDD	Output voltage is 5 V when M or H level applied to CTRL pin.	0 V	0 V
6	COMP OUT	5.0 V/100 mA min	\$50 kΩ	Output for ACC detector	0 V	0 V
7	ANT CTRL		51 kΩ 49 kΩ 7/17	L: ANT output OFF H: ANT output ON	_	_
8	VCC			Connected to VCC		

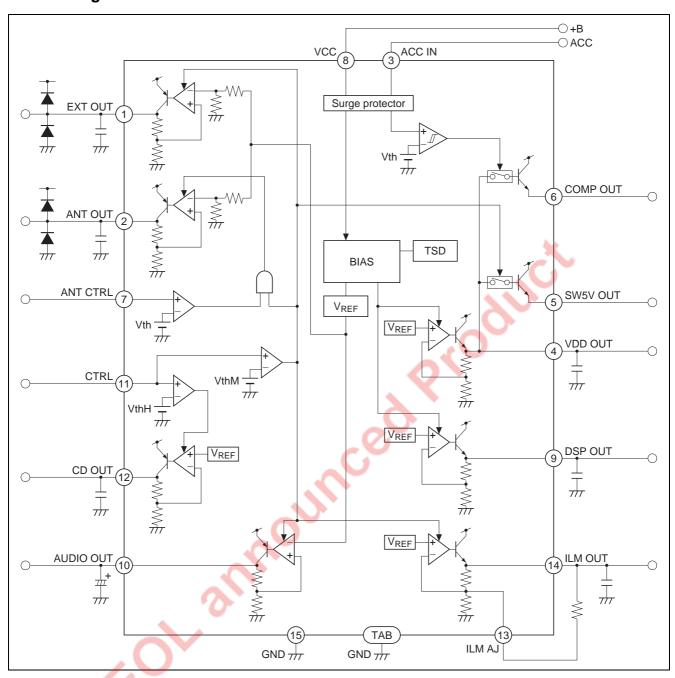
Pin Description and Equivalent Circuit (cont.)

				Function		
Pin No.	Pin Name	Specification	Equivalent Circuit	Normal Operation	TSD	Surge Input
9	DSP OUT	3.3V/150 mA min	→ Vcc	Regular 3.3 V.	3.3 V	0 V
			Vcc \$100 kΩ \$63 kΩ			
10	AUDIO OUT	9.0 V/500 mA min	<i>7)77</i>	Output voltage is 9 V	0 V	0 V
10	AUDIO OUT	9.0 V/300 IIIA IIIIII	→ Vcc → Vcc	when M or H level applied to CTRL pin.	0 0	O V
			77.3 kΩ	1110		
			∫			
11	CTRL	_	.	L: BIAS OFF M: BIAS ON	_	_
			65 kΩ 	H: CD ON		
12	CD OUT	8.0 V/1.3 A min	Vcc	Output voltage is 8 V when H level applied to CTRL pin.	0 V	0 V
			ξ64.7 kΩ			
			\$12.4 kΩ			
13	ILM AJ	- 0		Adjustment pin for ILM output voltage.	_	_
14	ILM OUT	10.0 V/500 mA min		Output voltage is 10 V when M or H level applied to CTRL pin	0 V	0 V
			§33.4 kΩ			
15	GND		<i>ਜੀ</i> 7	Connected to GND		
13	טועט			Connected to GND		

Timing Chart



Block Diagram



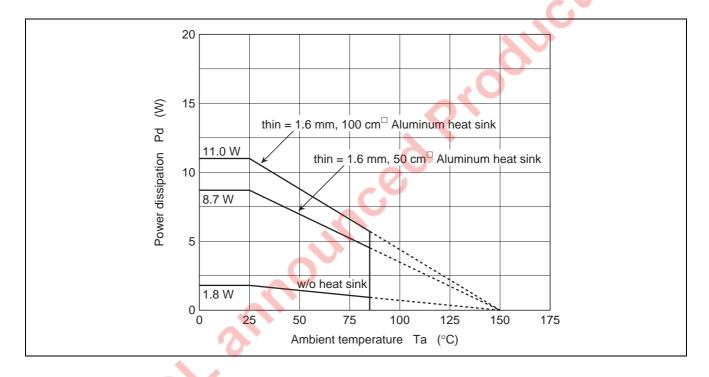
Absolute Maximum Ratings

 $(Ta = 25^{\circ}C)$

Item	Symbol	Rating	Unit	Note
Operating power supply voltage	Vcc	18	V	
DC supply voltage	Vcc(DC)	26	V	1
Peak voltage	Vcc(PEAK)	50	V	2
Power dissipation	Pd	36	W	3
Junction temperature	Tj	150	°C	
Operating temperature	Topr	-40 to +85	°C	
Storage temperature	Tstg	-55 to +125	°C	

Notes: Recommended power supply voltage range 10 to 16 V.

- 1. Applied time is less than 30 s.
- 2. Surge pulse as input.
- 3. Ta = 25°C.: Permissible power dissipation when using a heat sink of infinite area. Refer to the derating curves below.



Electrical Characteristics

(unless otherwise noted, Vcc = 13.2 V, $Ta = 25^{\circ}\text{C}$)

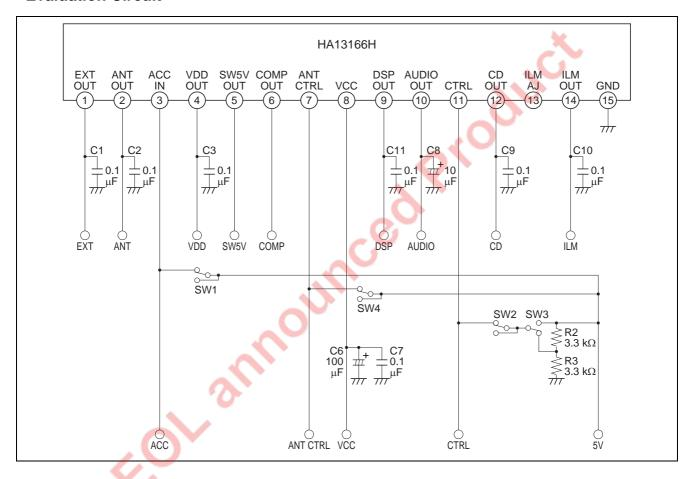
Item		Symbol	Min	Тур	Max	Unit	Test Condition
Standby current		IST	_	400	600	μА	ACC = 0 V, CTRL = 0 V
CTRL L level (STBY mode)		VCL	0	_	1.0	V	
CTRL M level (CD OFF mode)		VCM	2.0	_	3.0	V	
CTRL H level (CD ON mode)		VCH	4.0	_	_	V	
ANT CT	RL L level (ANT OFF mode)	VACL	0	_	2.0	V	
ANT CT	RL H level (ANT ON mode)	VACH	3.0	_	_	V	
VDD	Output voltage	Vo1	5.4	5.7	6.0	V	Io1 = 80 mA
OUT	Voltage regulation	ΔVo11	_	10	50	mV	Vcc = 10 to 16 V, lo1 = 80 mA
	Load regulation	ΔVo12	_	50	100	mV	Io1 = 0 to 80 mA
	Minimum I/O voltage differential	∆Vo13	l	1.0	1.5	V	Io1 = 80 mA
	Output current capacity	lo1	100	250	_	mA	Vo1 ≥ 5.4 V
	Ripple rejection ratio	SVR1	50	60	_	dB	f = 100 Hz, lo1 = 80 mA
CD	Output voltage	Vo2	7.6	8.0	8.4	V	lo2 = 1.0 A
OUT	Voltage regulation	ΔVo21	_	40	100	mV	Vcc = 10 to 16V, lo2 = 1.0 A
	Load regulation	ΔVo22	_	70	150	mV	lo2 = 10m to 1.0 A
	Minimum I/O voltage differential	ΔVo23		1.0	1.5	V	lo2 = 1.0 A
	Output current capacity	lo2	1.3	2.0	-<	Α	Vo2 ≥ 7.6 V
	Ripple rejection ratio	SVR2	45	50	_	dB	f = 100 Hz, Io2 = 1.0 A
AUDIO	Output voltage	Vo3	8.5	9.0	9.5	V	Io3 = 400 mA
OUT	Voltage regulation	∆Vo31		30	90	mV	Vcc = 10 to 16 V, Io3 = 400 mA
	Load regulation	ΔVo32		100	200	mV	Io3 = 10 to 400 mA
	Minimum I/O voltage differential	ΔVo33	l	0.4	0.9	V	Io3 = 400 mA
	Output current capacity	lo3	500	850	_	mA	Vo3 ≥ 8.5 V
	Ripple rejection ratio	SVR3	40	50	_	dB	f = 100 Hz, Io3 = 400 mA
ILM	Output voltage	Vo4	9.5	10.0	10.5	V	Io4 = 400 mA
OUT	Voltage regulation	ΔVo41	I	40	100	mV	Vcc = 12.5 to 16 V, lo4 = 400 mA
	Load regulation	ΔVo42		50	100	mV	Io4 = 10 to 400 mA
	Minimum I/O voltage differential	∆Vo43	-	1.0	1.5	V	Io4 = 400 mA
	Output current capacity	lo4	500	900	_	mA	Vo4 ≥ 9.5 V
	Ripple rejection ratio	SVR4	32	40	_	dB	f = 100 Hz, lo4 = 400 mA
DSP	Output voltage	Vo5	3.1	3.3	3.5	V	lo5 = 120 mA
OUT	Voltage regulation	∆Vo51	_	10	50	mV	Vcc = 10 to 16 V, lo5 = 120 mA
	Load regulation	ΔV052	_	50	100	mV	Io5 = 0 to 120 mA
	Output current capacity	lo5	150	300	_	mA	Vo5 ≥ 3.1 V
	Ripple rejection ratio	SVR5	50	60	_	dB	f = 100 Hz, lo5 = 120 mA
EXT	Differential I/O voltage	ΔVo61	_	1.0	1.5	V	Io6 = 300 mA
OUT	Load regulation	ΔV062	_	350	600	mV	Io6 = 10 to 300 mA
	Output current capacity	lo6	300	500	_	mA	Vo6 ≥ 11.7 V
ANT	Differential I/O voltage	ΔVo71		1.0	1.5	V	Io7 = 300 mA
OUT	Load regulation	ΔVo72	_	350	600	mV	Io7 = 10 to 300 mA
	Output current capacity	lo7	300	500	_	mA	Vo7 ≥ 11.7 V

Electrical Characteristics (cont.)

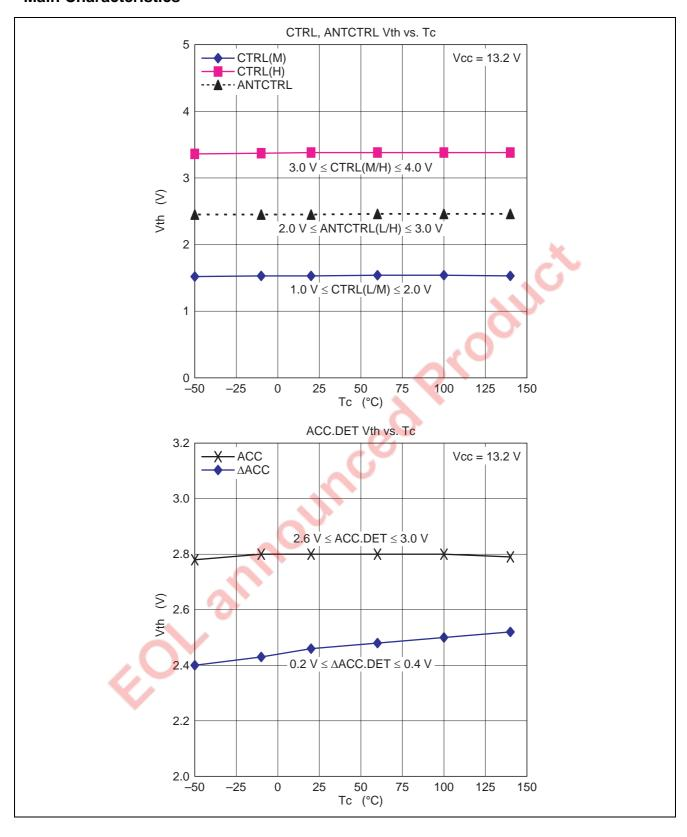
(unless otherwise noted, Vcc = 13.2 V, $Ta = 25^{\circ}\text{C}$)

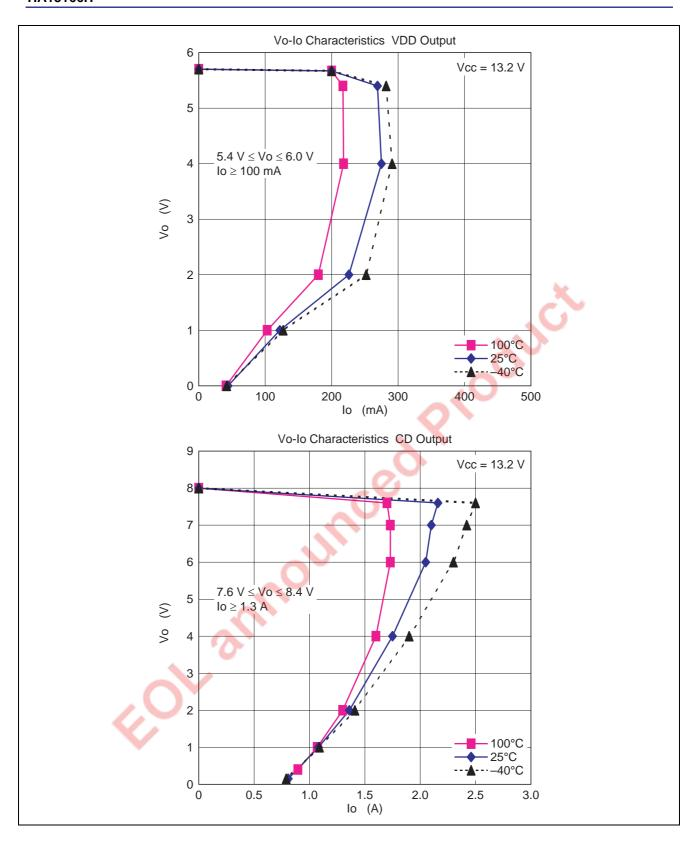
Item		Symbol	Min	Тур	Max	Unit	Test Condition
SW5V	Output voltage	Vo8	4.6	5.0	5.4	V	Io8 = 80 mA, VDD = no load
OUT	Output current capacity	lo8	100	300	_	mA	Vo8 ≥ 4.6 V
ACC OUT	Output voltage	Vo9	4.6	5.0	5.4	V	lo9 = 40 mA, VDD = no load
	Output current capacity	lo9	100	300	_	mA	Vo9 ≥ 4.6 V
	Rise threshold voltage	VTHH9	2.6	2.8	3.0	V	
	Hysteresis range	ΔVTH9	0.2	0.3	0.4	V	

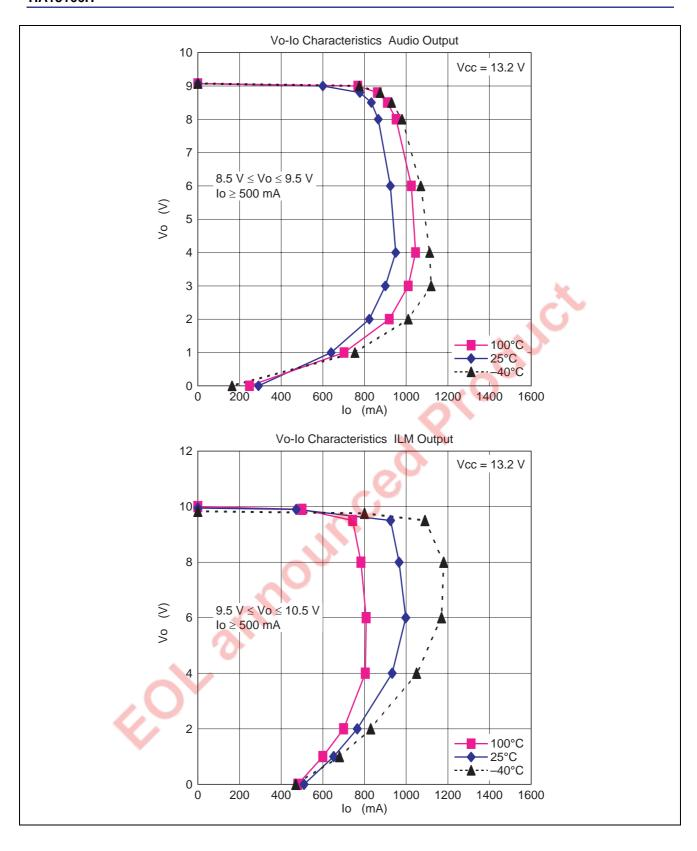
Evaluation Circuit

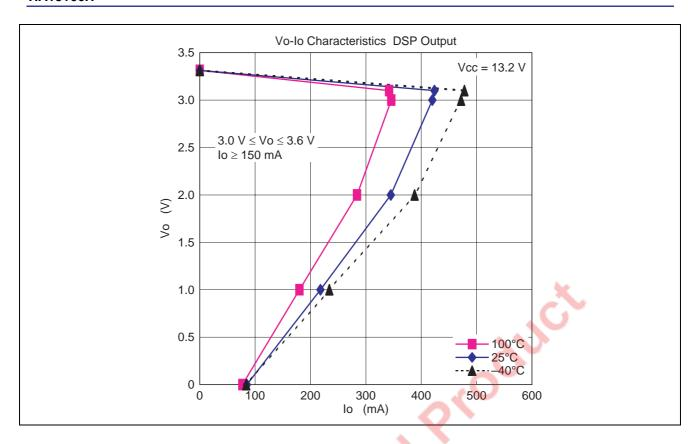


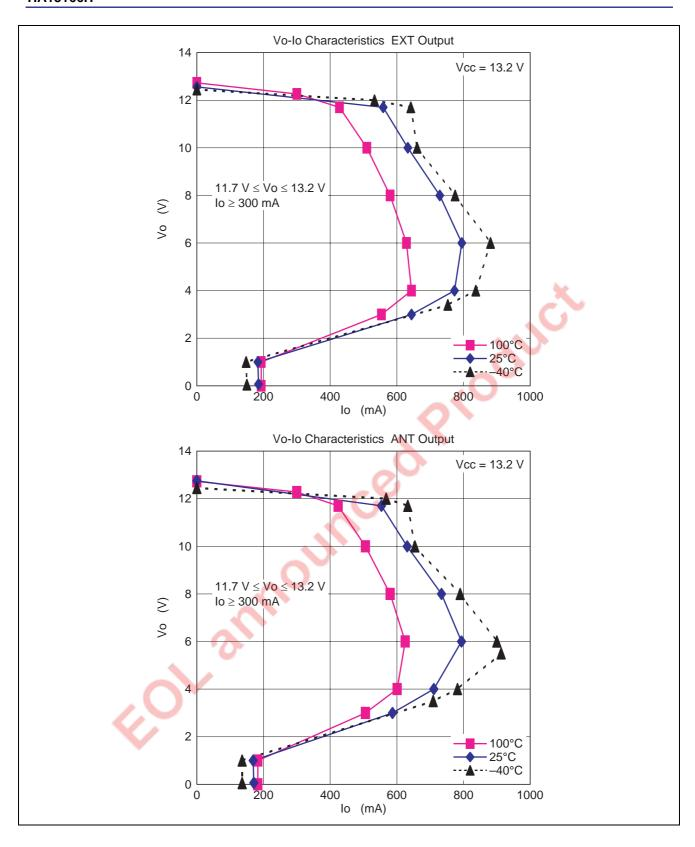
Main Characteristics

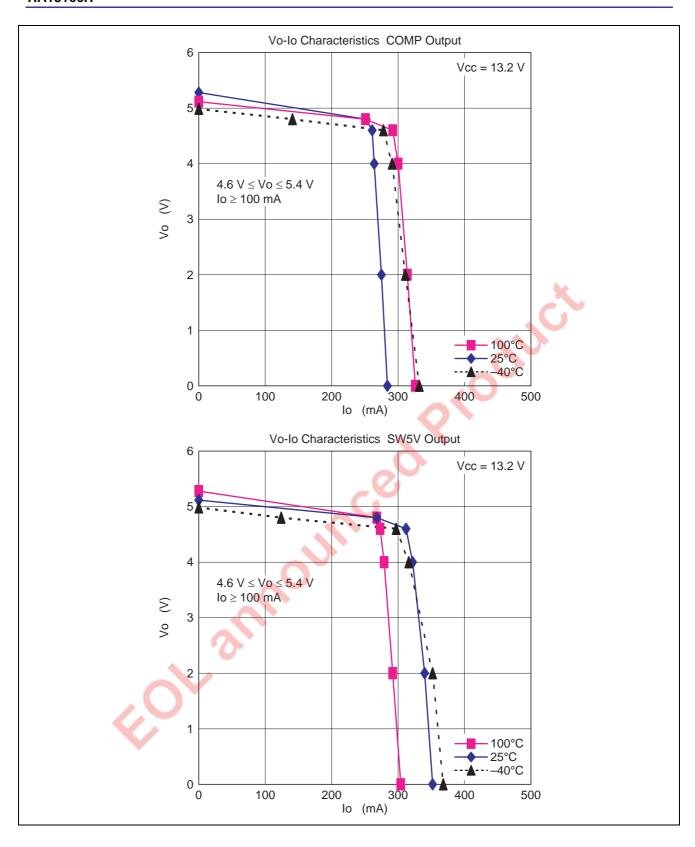


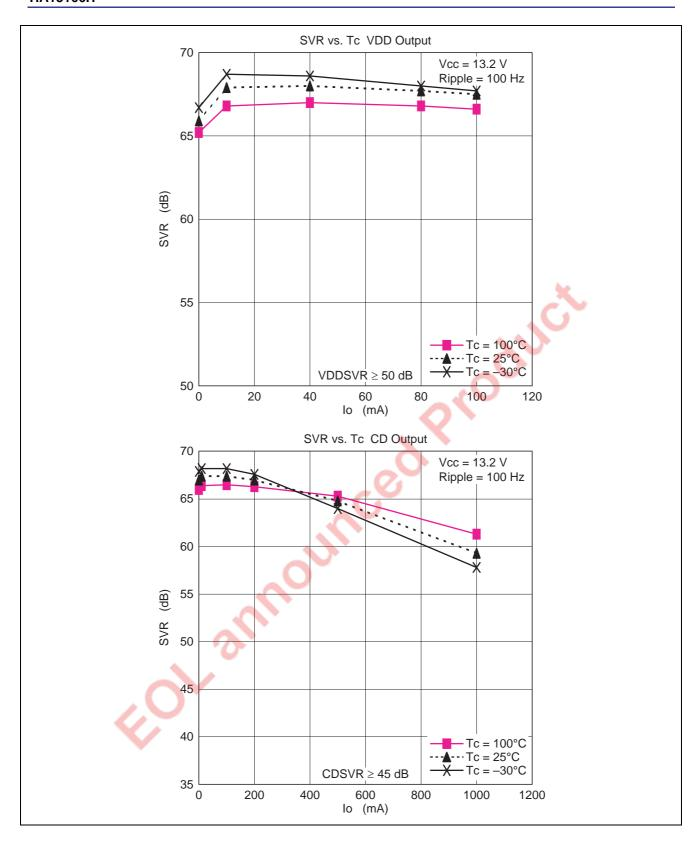


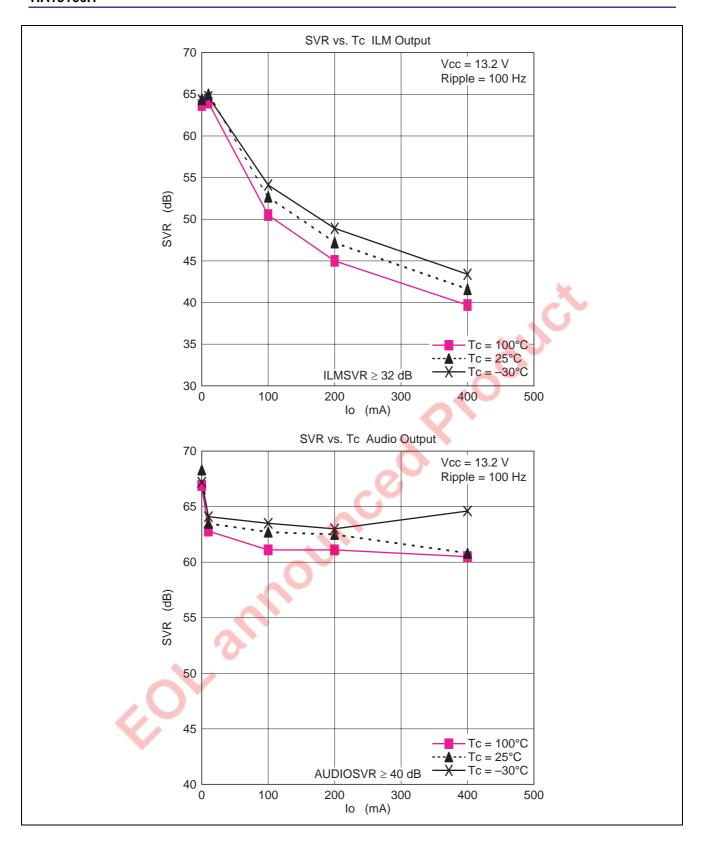


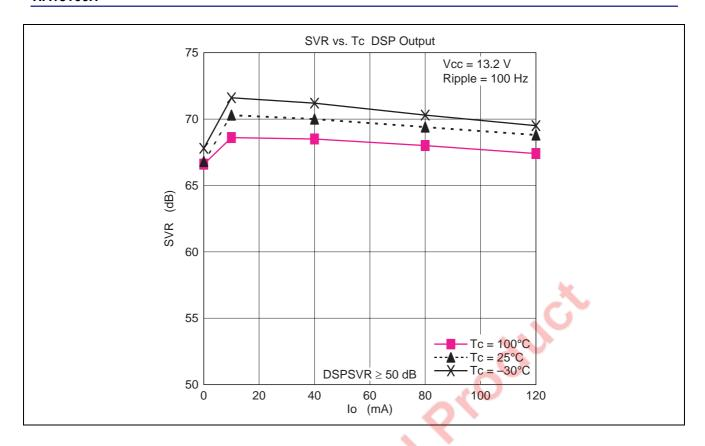




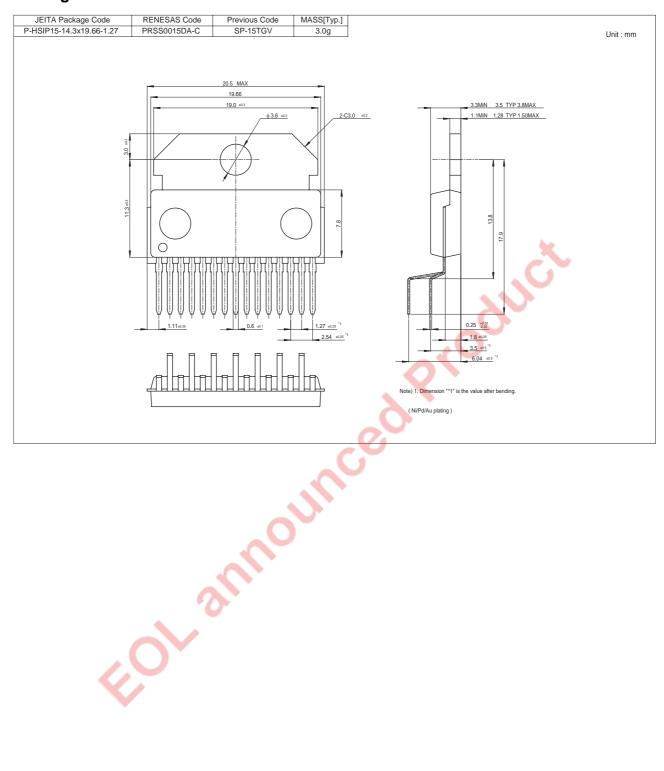








Package Dimensions



Renesas Technology Corp. Sales Strategic Planning Div. Nippon Bldg., 2-6-2, Ohte-machi, Chiyoda-ku, Tokyo 100-0004, Japan

- Renesas Technology Corp. Sales Strategic Planning Div. Nippon Bldg., 2-6-2, Ohte-machi, Chiyoda-ku, Tokyo 100-0004, Japan

 Notes:

 1. This document is provided for reference purposes only so that Renesas customers may select the appropriate Renesas products for their use. Renesas neither makes warranties or representations with respect to the accuracy or completeness of the information in this document nor grants any license to any intellectual property rights or any other rights of Renesas or any third party with respect to the information in this document.

 2. Renesas shall have no liability for damages or infringement of any intellectual property or other rights arising out of the use of any information in this document, but not timited to, product data, diagrams, charts, programs, algorithms, and application circuit examples.

 3. You should not use the products or the technology described in this document for the purpose of military applications such as the development of weapons of mass and regulations, and procedures required by such laws and regulations and procedures required by such laws and regulations, and procedures required by such laws and regulations and procedures required by such laws and regulations, and procedures required by such laws and regulations, and procedures required by such laws and regulations. All procedures required by such laws and regulations are such as a static disclosed through our website, (http://www.renesas.com/) and products of the products of the product of the pr



RENESAS SALES OFFICES

http://www.renesas.com

Refer to "http://www.renesas.com/en/network" for the latest and detailed information.

Renesas Technology America, Inc.

450 Holger Way, San Jose, CA 95134-1368, U.S.A Tel: <1> (408) 382-7500, Fax: <1> (408) 382-7501

Renesas Technology Europe Limited
Dukes Meadow, Millboard Road, Bourne End, Buckinghamshire, SL8 5FH, U.K.
Tel: <44> (1628) 585-100, Fax: <44> (1628) 585-900

Renesas Technology (Shanghai) Co., Ltd. Unit 204, 205, AZIACenter, No.1233 Lujiazui Ring Rd, Pudong District, Shanghai, China 200120 Tel: <86> (21) 5877-1818, Fax: <86> (21) 6887-7898

Renesas Technology Hong Kong Ltd.
7th Floor, North Tower, World Finance Centre, Harbour City, 1 Canton Road, Tsimshatsui, Kowloon, Hong Kong Tel: <852> 2265-6688, Fax: <852> 2730-6071

Renesas Technology Taiwan Co., Ltd. 10th Floor, No.99, Fushing North Road, Taipei, Taiwan Tel: <886> (2) 2715-2888, Fax: <886> (2) 2713-2999

Renesas Technology Singapore Pte. Ltd.
1 Harbour Front Avenue, #06-10, Keppel Bay Tower, Singapore 098632 Tel: <65> 6213-0200, Fax: <65> 6278-8001

Renesas Technology Korea Co., Ltd. Kukje Center Bldg. 18th Fl., 191, 2-ka, Hangang-ro, Yongsan-ku, Seoul 140-702, Korea Tel: <82> (2) 796-3115, Fax: <82> (2) 796-2145

Renesas Technology Malaysia Sdn. Bhd
Unit 906, Block B, Menara Amcorp, Amcorp Trade Centre, No.18, Jalan Persiaran Barat, 46050 Petaling Jaya, Selangor Darul Ehsan, Malaysia Tel: <603> 7955-9390, Fax: <603> 7955-9510